
EPD-132,130

13.3" e-Paper Wifi/BT Display Module



Features

- ARM Cortex-M4 Core Processor
- Support IEEE 802.11b/g/n + Bluetooth 4.1 standard
- 13.3" e-Paper panel display
- Rich control I/O: expansion pin header & I2C
- Support temperature 0 ~ 50 °C
- High Performance integrated system with RTOS
- Support over-the-air upgrade (OTA)
- Available Case kit for various applications
- · Available wall mount kit for various applications

Introduction

EPD132/130 is the module which support ultralow power 2.4GHz RF wireless protocol integrated with 13.3" R/B/W, B/W EPD in ARM Cortex-M4 processor. The module can support hospital, factory, warehouse and retail application. With optimization on the power consumption and device management, your applications with low data rate requirement can be achieved years battery lifetime and hundred devices connection.

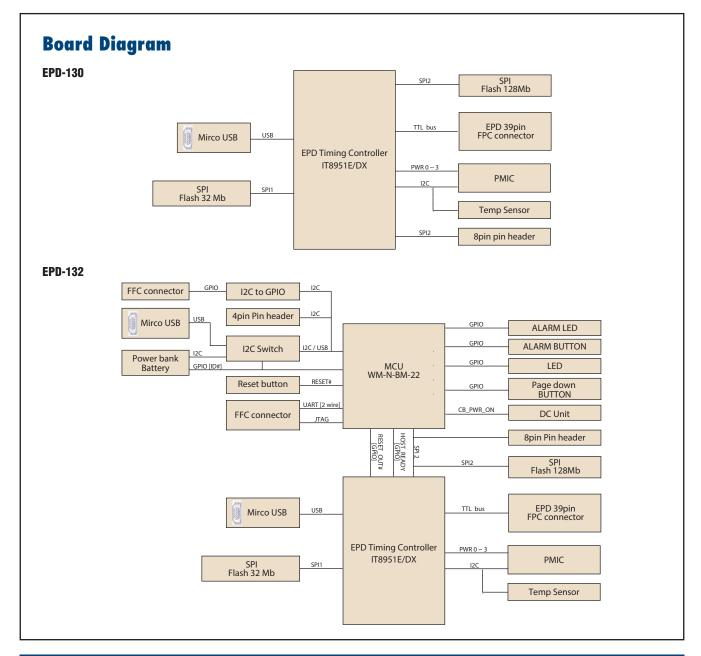
Advantech EPD132/130 provide multi interface for application control which is highly integrated with EPD driver and low power consumption system. The model support WIFI/BLE software stack protocol which can easily configure and then join the network. Data can be quickly and easily acquired and transformed into a different format to communicate with ePaper Manager Server and then to other application services. System integration and End system can focus on application development and system management.

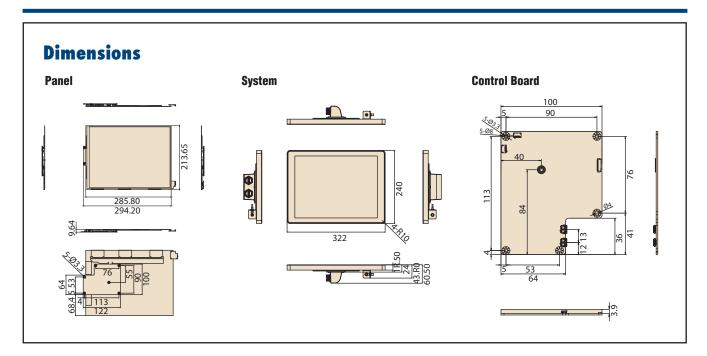
EPD-132 Specifications

| Computing System | MCU | ST 32-bit ARM Cortex-M4 Processor | |
|--------------------------|---------------------------|---|--|
| Computing System | Memory | RAM 256 KB | |
| | Screen Size | 285.8 x 213.65 mm | |
| Display | Resolution | 1600 x 1200 pixels | |
| . , | Touch Type | - | |
| 0: | Internal | ITE SPI Flash: 32Mb | · |
| Storage | External | BM22 SPI Flash: 128Mb | |
| Audio | | - | |
| | Standard | IEEE 802.11b/g/n and Bluetooth Low Energy | |
| | | 2.4000~2.4840 GHz for Wi-Fi | |
| | Frequency Band | 2.4000~2.4835 GHz for BLE | |
| | Channels | 1-13 for Wi-Fi & 79 for BLE | |
| | Channel Separation | 5MHz | |
| | Topology | Star network | |
| Wireless Network | Transmit Power | Typ. 14 dBm at 802.11b CCK Mode 1M Typ. 12 dBm at 802.11g OFDM Mode 54M Typ. 12 dBm at 802.11n OFDM Mode MCSO Max 10 dBm for BLE | |
| | Receiver Sensitivity | Typ95dBm at 1 Mbps Typ75 dBm at 54 Mbps Typ89 dBm at MCS0 Typ89 dBm for BLE | |
| | RF Data Rate | Up to 65Mbps | |
| | Function | End node | |
| | Antenna | PCB Antenna | |
| System Interface | Indicator Button | 1 for Reset/ Page Change/Wake-up/Alert cancel | |
| | I2C | 4pin Pin Header | |
| | FFC Connector1 (Alert) | LED/button daughter board | |
| | FFC Connector2 (FFC_GPI0) | 10 port GPIO for system expansion | |
| I/O (on-board) | FFC Connector3 (CN8) | UART debug port | |
| iyo (on board) | Switch | Factory mode setting | |
| | Micro USB (CN2) | USB to TCON (Timing Controller) | Interface for data to EPD |
| | EPD connector | 39P for 13.3" (R/B/W or B/W) & 9.7" EPD (R/B/W) 34P for 6" EPD (TBD) | |
| Power | DC 5V | Micro USB (CN2) up to 0.9A/4.5 W in USB3.0 host Micro USB (CN3) up to 2A/10 W | In Data transmission mode With Power supply |
| rowei | Power consumption | Standby : 1.5 mA / 7.5 m.W Application : TBD | |
| | Operational Temperature | 0 ~ 40 °C (R/B/W) , 0 ~ 50 °C (B/W) | |
| Environment | Non-Operational Temp. | -25 ~ 60 °C | |
| | Operating Humidity | 5 ~ 80% Relative Humidity, non-condensing | |
| | Material Type | Metal (NCT) | |
| | Painting Type | SECC+ Painting | |
| Outdoor Mechanical | Water Proof | TBD | |
| | Dimension | TBD | |
| | Weight | TBD | |
| Physical Characteristics | Dimensions (W x H) | Panel: 285.8 x 213.65 mm PCBA: 100 x 122 x 3 mm | |
| | Weight | Panel: 0.12g PCBA: 0.17g | |
| Operating System | | ThreadX v5.6 | |

EPD-130 Specifications

| | Screen Size | 285.8 x 213.65 mm | |
|--------------------------|-------------------------|--|--|
| Display | Resolution | 1600 x 1200 pixels | |
| | Touch Type | - | |
| Storage | Internal | ITE SPI Flash: 32Mb | |
| Storage | External | - | |
| | SPI | 8pin Pin Header | |
| I/O (on-board) | Micro USB (CN2) | USB to TCON (Timing Controller) | Interface for data to EPD |
| 1/O (UII-BUALU) | EPD connector | 39P for 13.3" (R/B/W or B/W) & 9.7" EPD (R/B/W) 34P for 6" EPD (TBD) | |
| Power | DC 5V | Micro USB (CN2) up to 0.9A/4.5 W in USB3.0 host Micro USB (CN3) up to 2A/10 W | In Data transmission mode With Power supply |
| Power | Power consumption | Standby : 1.5 mA / 7.5 m.W Application : TBD | |
| | Operational Temperature | 0 ~ 40 °C (R/B/W) , 0 ~ 50 °C (B/W) | |
| Environment | Non-Operational Temp. | -25 ~ 60 °C | |
| | Operating Humidity | 5 ~ 80% Relative Humidity, non-condensing | |
| Dhysical Characteristics | Dimensions (W x H) | Panel: 285.8 x 213.65 mm PCBA: 100 x 122 x 3 mm | |
| Physical Characteristics | Weight | Panel: 0.12g PCBA: 0.17g | |





Ordering Information

| Part No. | Description |
|-------------------|---|
| EPD-132R1AG-NSD01 | 13.3" R/B/W e-Paper display module |
| EPD-132B1AG-NSD01 | 13.3" B/W e-Paper wireless display module |
| EPD-DK132R-FB01 | 13.3" R/B/W e-Paper display module EVK |
| EPD-130R1AG-NSD01 | 13.3" R/B/W e-Paper display module |
| EPD-130B1AG-NSD01 | 13.3" B/W e-Paper display module |

Optional Accessories

| Part No. | Description |
|-------------------|-------------------------------------|
| TBD | IP65 housing in front cover |
| TBD | Li –battery 3350 mAh |
| 1700029192-01 | With micro-USB connector in 5 V/ 2A |
| XRISC-ADP-10HW-AG | 5V/2A |
| Wall Mount Plate | |